

NOTES:

- 1. © REPRESENTS A CRITICAL DIMENSION.
- 2. MINIMUM PUSHOUT FORCE: 2 LB
- 3. TAILS WILL BE SHEARED ON -02 LEAD STYLE.
- 4. MEASURED FROM BEND.
- 5. DUE TO THE HIGH AMOUNT OF INSERTION FORCE NEEDED, THE -LC OPTION IS NOT COMPATIBLE WITH AUTO PLACEMENT. SAMTEC RECOMMENDS MANUAL PLACEMENT FOR ALL ASSEMBLIES WITH THE -LC OPTION.

UNLESS OTHERWISE SPECIFIED, DIMENSIONS ARE IN INCHES. TOLERANCES ARE: DECIMALS ANGLES

DECIMALS ANGLES
.XX: ±.01 [0.3] 2°
.XXX: ±.005 [0.13]
.XXXX: ±.0020 [0.051]

THIS DOCUMENT CONTAINS CONFIDENTIAL AND PROPRIETARY INFORMATION AND ALL DESIGN, MANUFACTURING, REPRODUCTION, U.S., PATENT RIGHTS AND SALES RIGHTS ARE EXPRESSLY RESERVED BY SAMITEC, INC. THIS DOCUMENT SHALL NOT BE ESCLOSED, IN WHOLL OF PART, TO ANY UNAUTHORIZED PERSON OR ENTITY MOR PROPRIED. THAN ANY OTHER PRODUCT IN ANY MANINER WITHOUT THE EXPRESS.

AL: DO NOT SCALE DRAWING SHEET SCALE: 4:1

TERMINAL: PHOS BRONZE

INSULATOR: LCP, UL 94 VO, COLOR: BLACK



520 PARK EAST BLVD, NEW ALBANY, IN 47150 PHONE: 812-944-6733 FAX: 812-948-5047 e-Mail info@SAMTEC.com code 55322

DESCRIPTION:


2 mm TERMINAL SV/DV

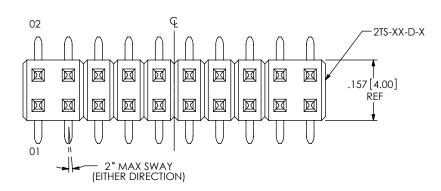
WG. NO.

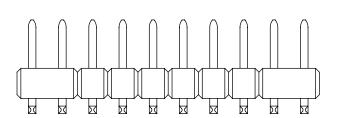
MMT-1XX-XX-X-XV-XX-XX

BY: GREG R 06/22/1992 SHEET 1 OF 3

F:\DWG\MISC\MKTG\MMT-1XX-XX-X-XV-XX-XX-XX-MKT.SLDDRW

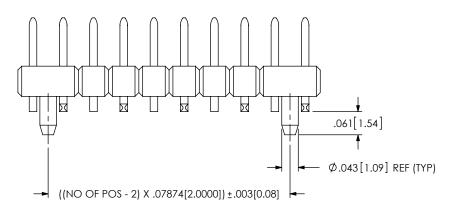






.0787 [2.000] .2774[7.05] REF (SEE NOTE 3)

 $\frac{\text{FIG 2}}{\text{MMT-110-01-X-DV SHOWN}} \\ \text{(DIFFRENT AS SHOWN, OTHERWISE SAME AS FIG 1)}$









520 PARK EAST BLVD, NEW ALBANY, IN 47150 PHONE: 812-944-6733 FAX: 812-948-5047 e-Mail info@SAMTEC.com code 55322

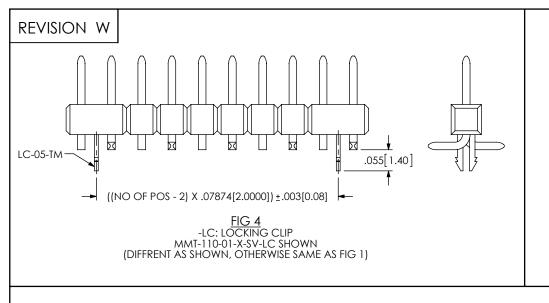
DESCRIPTION:

SHEET SCALE: 4:1

2 mm TERMINAL SV/DV

MMT-1XX-XX-X-XV-XX-XXBY: GREG R 06/22/1992 | SHEET 2 OF 3

F:\DWG\MISC\MKTG\MMT-1XX-XX-XV-XX-XX-XX-MKT.SLDDRW



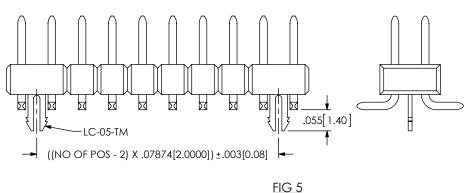
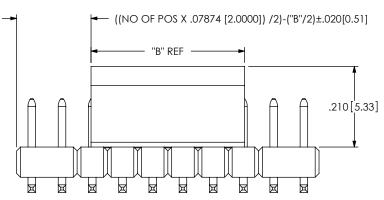
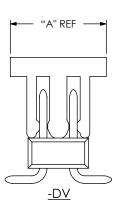


FIG 5 -LC: LOCKING CLIP MMT-110-01-X-DV-LC SHOWN
(DIFFRENT AS SHOWN, OTHERWISE SAME AS FIG 1)





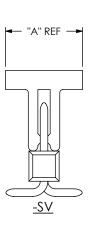


FIG 6 -P: PICK & PLACE PAD OPTION MMT-110-01-X-XV-P SHOWN (DIFFRENT AS SHOWN, OTHERWISE SAME AS FIG 1)

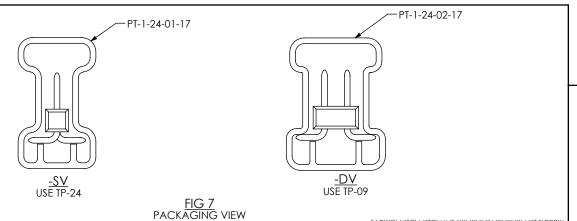


TABLE 2				
BODY	POSITION	PAD	"A"	"B"
DV	2 THRU 7	PPP-28	.197 [5.00]	.315 [8.00]
DV	8 THRU 36	PPP-10	.250 [6.35]	.400 [10.16]
SV	ALL	PPP-11	.200 [5.08]	.400 [10.16]

PROPRIETARY NOTE THIS DOCUMENT CONTAINS CONFIDENTIAL AND PROPRIETARY INFORMATION AND ALL DESIGN, MANUFACTURING, REPRODUCTION, USE, PATENT RIGHTS AND SALES RIGHTS ARE EXPRESSLY RESERVED BY SAMTEC, INC. THIS DOCUMENT SHALL NOT BE DISCLOSED, IN WHOLE OR PART, TO ANY UNAUTHORIZED PERSON OR ENTITY NOR REPRODUCED, TRANSFERRED OR INCORPORATED IN ANY OTHER PROJECT IN ANY MANNER WITHOUT THE EXPRESS WRITTEN CONSENT OF SAMTEC, INC.

DO NOT SCALE DRAWING

SHEET SCALE: 2:1

DESCRIPTION: 2 mm TERMINAL SV/DV

MMT-1XX-XX-X-XV-XX-XX BY: GREG R 06/22/1992 | SHEET 3 OF 3

520 PARK EAST BLVD, NEW ALBANY, IN 47150

PHONE: 812-944-6733 FAX: 812-948-5047 e-Mail info@SAMTEC.com code 55322

F:\DWG\MISC\MKTG\MMT-1XX-XX-XV-XX-XX-XX-MKT.SLDDRW